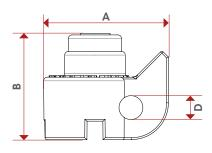
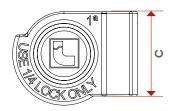
## 084LK

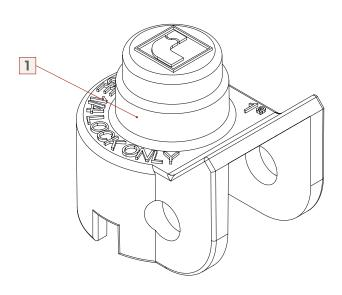






	1º	<b>2</b> °	<b>3</b> °
Α	34	35	38
В	28,9	29,9	30,9
С	25,5	27	29,5
D	6,5	6,5	6,5





Pos.	DESCRIZIONE / DESCRIPTION	Qt.	MATERIALE / MATERIAL
,	Blocco per leva piatta lucchettabile /	,	Alluminio zincato ZnAl4 (Zama 3) /
	Locking device for lockable flat lever handle		Zinc-plated aluminium ZnAl4 (ZamaK 3)

I. Romove the handle from the valve, when you want to have a lockable valve.



2 Replace the handle with the corresponding ftat lever handle, in order to have a lockable valve.



**3.** Place and lock the locking device either on the open or on the shut-off valve.



4. Place and lock the locking device either on the open or on the shut-off valve.



INSTALLATION
LOCKING DEVICE
FOR LOCKABLE
FLAT LEVER
HANDLE

The device is to be used on valves and biblocks with ftat lever handle.

When the valve is not equipped with a ftat lever handle, it is possible to replace the standard handle as shown in this catalogue, in order to have a lockable valve.